GFX 505 Specification

Model nam		FUJIFILM GFX 50S	LCD monitor		3.2 inch, Aspect Ratio 4:3, Approx. 2,360K-dot Tilt-Type,
	effective pixels	51.4 million pixels	0.1.1.07		Touch Screen Color LCD Monitor (Approx. 100% Coverage)
Image sens		43.8mmx32.9mm Bayer array with primary color filter	Sub LCD monit		1.28 inch, Aspect Ratio 1:1, 128×128-dot Monochrome LCD Monitor
	aning System	Ultra Sonic Vibration	Movie recording	9	[Full HD (1920×1080)] 29.97p / 25p / 24p / 23.98p 36Mbps up to Approx. 30min.
Storage me		SD Card (-2GB) / SDHC Card (-32GB) / SDXC Card (-256GB) UHS-I / UHS-II*1			[HD (1280×720)] 29.97p / 25p / 24p / 23.98p 18Mbps up to Approx. 30min.
File format	Still Image	JPEG (Exif Ver.2.3)* ² , RAW : 14bit RAW (RAF original format),	Photography fu	unctions	Color, Sharpness, Highlight tone, Shadow tone, Noise reduction, Long exposure NR,
		RAW+JPEG, 8-bit TIFF (In-camera Raw Conversion Only)			Lens Modulation Optimizer, Color space, Pixel mapping, Select custom setting,
	Movie	MOV (MPEG-4 AVC / H.264			Edit/Save custom setting, Store AF mode by orientation, Rapid AF, AF point display, Pre-AF,
		Audio : Linear PCM / Stereo sound 48KHz sampling)			Face/Eye detection AF, AF+MF, Focus peak highlight, Focus check, Interlock spot AE & focus area
Number of		[L] <4:3> 8256×6192 <3:2> 8256×5504 <16:9> 8256×4640 <1:1> 6192×6192			Instant AF setting (AF-S/AF-C), Depth-of-field scale, Rlease/Focus priority, Touch screen mode,
recorded pi	ixels	<65:24> 8256×3048 <5:4> 7744×6192 <7:6> 7232×6192			Mount adapter setting, Red eye removal, Movie AF mode, RGB Histogram, Highlight alert,
		[S] <4:3> 4000×3000 <3:2> 4000×2664 <16:9> 4000×2248 <1:1> 2992×2992			Electronic level, Preview depth of field, AE lock, AF lock, AF-ON, Multiple exposure
		<65:24> 4000×1480 <5:4> 3744×3000 <7:6> 3504×3000	Touch Screen	Shooting Mode	Touch AF, Focus Area, OFF
Lens Moun	t	FUJIFILM G mount	Mode	Playback Mode	Swipe, Zoom, Pinch-in / Pinch-out, Double-tap, Drag
	Standard Output	AUTO1/AUTO2/AUTO3 (up to ISO12800) / ISO100~12800 (1/3 step)	Film Simulation	,	15 modes (PROVIA / Standard, Velvia / Vivid, ASTIA / Soft, Classic Chrome,
Constitutey		ISO50 / 25600 / 51200 / 102400	T IIIT OITIGIAIOT	mode	PRO Neg.Hi, PRO Neg.Std, Black&White, Black&White+Ye Filter,
-	Extended Output				
Exposure c		TTL 256-zone metering, Multi / Spot / Average / Center Weighted			Black&White+R Filter, Black&White+Gfilter, Sepia, ACROS, ACROS+Ye Filter,
Exposure m	node	P (Program AE) / A (Aperture Priority AE) / S (Shutter Speed Priority AE) / M (Manual Exposure)			ACROS+R Filter, ACROS+G Filter)
Exposure c	ompensation	-5.0EV - +5.0EV 1/3EV step	Grain Effect		STRONG, WEAK, OFF
		(Movie: -2.0EV - +2.0EV)	Color Chrome E	Effect	STRONG, WEAK, OFF
Image Stab	ilizer	Supported with OIS type lenses	Dynamic range	setting	AUTO, 100%, 200%, 400%
Shutter type	e	Focal Plane Shutter	Playback funct	ions	Switch slot, RAW conversion, Erase, Erase selected frames, Crop, Resize, Protect,
Shutter	Mechanical	4sec 1/4000sec. (P mode), 60min 1/4000sec. (All modes)			Image rotate, Red eye removal, Voice memo setting, Copy, Photobook assist,
speed	Shutter	Bulb mode (up to 60min.), TIME: 60min 1/4000sec.			Multi-frame playback (with micro thumbnail), Favorites, RGB histogram, Highlight alert
			Wireless		
	Electronic Shutter*3	4sec - 1/16000sec. (P mode), 60min 1/16000sec. (All modes)	transmitter	Standard	IEEE 802.11b/g/n (standard wireless protocol)
		Bulb mode (up to 60min.), TIME: 60min 1/16000sec.		Access mode	Infrastructure
	Electronic Front	4sec 1/4000sec. (P mode), 60min 1/4000sec. (All modes)		Encryption	WEP / WPA / WPA2 mixed mode
	Curtain Shutter*4	Bulb mode (up to 60min.), TIME: 60min 1/4000sec.	Wireless function	n	Geotagging, Wireless communication (Image transfer), View & Obtain Images,
	Mechanical +	4sec 1/16000sec. (P mode), 60min 1/16000sec. (All modes)			Remote camera shooting, instax printer print
	Electronic Shutter	Bulb mode (up to 60min.), TIME: 60min 1/16000sec.	Other functions	;	Exif Print, Date/Time, Time difference, 35 Languages, My menu setting, Sensor cleaning,
	Electronic Front	4sec 1/16000sec. (P mode), 60min 1/16000sec. (All modes)			Battery age, Sound set-up, EVF brightness, EVF color, LCD brightness, LCD color,
	Curtain Shutter*4 + Electronic Shutter	Bulb mode (up to 60min.), TIME: 60min 1/16000sec.			Image disp, Auto rotate displays, Preview exp./WB in manual mode, Preview pic. effect,
	Synchronized shutter	1/125sec. or slower			Framing guideline, Autorotate PB, Focus scale units, Disp. custome setting,
	speed for flash				Sub monitor setting, Focus lever setting, Edit/Save Quick menu, Function(Fn) setting,
0 1					
Continuous	snooting	Approx. 3.0fps (JPEG: Endless Lossless compression RAW: 13 Frames Uncompressed RAW: 8 Frames)			Selector button setting, Command dial setting, Shutter AF, Shutter AE,
		*When Using the Electronic Front Curtain Shutter			Shoot without lens, Focus ring, AE/AF-Lock mode, Expo. Comp. button setting,
		Approx. 1.8fps (JPEG: Endless Lossless Compression RAW: Endless Uncompressed RAW: 8 Frames)			Touch screen setting, Lock, Auto power off, Shooting stand by mode, Auto power save,
		*Recordable frame depends on recording media.			Frame No., Save org image, Edit file name, Card slot setting, Switch slot,
		*Speed of continuous shooting depends on shooting environment and shooting frames.			Movie file destination, Copyright Info
Auto bracke	eting	AE Bracketing (2/3/5/7/9 frames) ±1/3EV - ±3EV, 1/3EV step	Terminal	Digital interface	USB3.0 (High-Speed) / micro USB terminal
		Film Simulation Bracketing (Any 3 types of film simulation selectable)			*connectable with Remote Release RR-90 (sold separately)
		Dynamic Range Bracketing (100%, 200%, 400%)		HDMI output	HDMI Micro connector (Type D)
		ISO sensitivity Bracketing (±1/3EV, ±2/3EV, ±1EV)		Ohters	ø3.5mm, stereo mini connector (Microphone)
		White Balance Bracketing (±1, ±2, ±3)			ø3.5mm, stereo mini connector (Headphone)
Focus	Mode	Single AF / Continuous AF / MF			ø2.5mm, Remote Release Connector
FOCUS					
	Туре	TTL Contrast AF			DC IN 15V Connecter *Compatible with AC-15V (Optional) Only
	AF frame	Single Point AF: EVF / LCD: 13x9 / 25x17 (Changeable Size of AF Frame Among 6 Types)			Hot shoe
	selection	Zone AF: 3x3 / 5x5 / 7x7 from 117 Areas on 13x9 Grid			Syncronized terninal
		Wide/Tracking AF: (Up to 9 Area) *AF-S: Wide *AF-C: Tracking	Power supply		NP-T125 Li-ion battery (included)
White balar	ice	Automatic scene recognition / Custom / Color temperature selection (K) / Preset : Daylight, Shade,	Battery	/ life for still images*6	Approx. 400 frames When GF63mmF2.8 R WR is set. (Auto power save ON)
		Fluorescent light (Daylight), Fluorescent light (Warm White), Fluorescent light (Cool White),	Continu	ance battery life	[Full HD] Approx. 145min. *Face detection is set to OFF
		Incandescent light, Underwater		e capture*s ` battery life	[Full HD] Approx. 70min. *Face detection is set to OFF
Self-timer		10sec. / 2sec.	Dimensions	e capture*°	147.5mm (W) × 94.2mm (H) × 91.4mm (D) / 5.81in. (W) × 3.71in. (H) × 3.60in. (D)
			Dimensions		
Interval time		YES Setting : Interval, Number of shots, Starting time			(Minimum Depth : 41.6mm / 1.64in.)
Flash mode *When EF-X50	Dia ant	1ST CURTAIN / 2ND CURTAIN / AUTO FP(HSS)	Weight		Approx. 825g / 29.1oz. (including battery and memory card)
WHEN EP-AD	FLASH MODE	TTL(FLASH AUTO / STANDARD / SLOW SYNC.) / MANUAL / OFF			Approx. 920g / 32.5oz. (including EVF)
Hot shoe		Yes (Dedicated TTL Flash compatible)			Approx. 740g / 26.1oz. (excluding accessories, battery and memory card)
Viewfinder		0.5 inch Approx. 3.69 millions dots OLED Color Viewfinder	Operating Temp	perature	-10°C - 40°C (+14°F - +104°F)
		Coverage of Viewing Area vs. Capturing Area: Approx. 100%	Operating Hum	idity	10% - 80% (no condensation)
		Eyepoint: Approx. 23mm (from the Rear End of the Camera's Eyepiece)	Starting up peri	-	Approx. 0.4sec. *Fujifilm Research
		Diopter Adjustment: -4 - +2m ⁻¹	Accessories inc		Li-ion battery NP-T125, Battery charger BC-T125, Plug adapter, Body cap,
		Magnification: 0.85× with 50mm Lens (35mm Equivalent) at infinity and Diopter set to -1.0m ⁻¹	Accessories Inc		
					Shoulder strap, Metal strap clip, Metal strap clip lock, Cable protector,
		maginication: 0.00x win commit cars (commit cavaveening at mining and Didgets set 0 ".com Diagonal Angle of View: Approx. 40" (Horizontal Angle of View: Approx. 33") Built-In Eye Sensor			Interchangeable electronic viewfinder EVF-GFX1, Hot shoe cover (Body/EVF), Connector cover Vertical Battery Grip connector cover, Sync terminal cover, Owner's manual



FUJ!FILM

Value from Innovation

Memory Card Capacity and Image Quality / Size

 Still Image
 8GB
 RAW 66 / RAW (Lossless compressed) 127 / L (4:3 / SUPER FINE) 254 / L (4:3 / FINE) 381 / L (4:3 / NOFMAL) 607
 Movie
 8GB
 Full HD (1920×1080) 26min. / HD (1280×720) 51min.

 Number of Images
 FGGB
 RAW 137 / RAW (Lossless compressed) 265 / L (4:3 / SUPER FINE) 524 / L (4:3 / FINE) 785 / L (4:3 / NOFMAL) 1253
 Movie
 8GB
 Full HD (1920×1080) 26min. / HD (1280×720) 51min.

http://fujifilm-x.com/gfx-50s/

To ensure correct usage, read owner's manual carefully before using your equipment. All photos, illustrations, drawings and other images in this brochure are intended for illustrative purposes only.

SDXC logo is a trademark. All other trademarks are the property of their respective holders. SILKYPIX® is a registered trademark of Ichikawa Soft Laboratory Co., Ltd. in Japan.

Specifications are subject to change without notice

For more information, please visit our website http://www.fujifilm.com/products/digital_cameras/index.html



©2017 FUJIFILM Corporation

IN GF LENS 120mm 1:4 R LM OIS WR MAC

Medium Format Mirrorless Digital Camera GFX 505 | SYSTEM BROCHURE









The FUJIFILM GFX 50S delivers the world's best image quality. It combines outstanding resolution of 51.4 megapixels with exceptional tones, advanced color reproduction and high-performance lenses. This level of image quality is purely motivational. The world around you changes the moment you hold this camera in your hand. Appreciate all that can be achieved with Fujifilm's new medium format mirrorless camera system, GFX.

OPEN YOUR EYES FUJIFILM GFX 505

SEE MORE OF THE WORLD

Fujifilm has always prioritized image quality in its medium format film cameras. Now, after establishing a solid market position in digital imaging, the company is returning to the world of medium format with the launch of the GFX 50S. By using in-depth knowledge of larger format cameras and applying the same philosophy that has run throughout the development of Fujifilm's digital photographic equipment, this camera achieves new standards in photographic quality. The GFX 50S begins a new chapter in camera history.






GF63mmF2.8 R WR on FUJIFILM GFX 50S 1/4000sec. F5.6 ISO200 CLASSIC CHROME Photographer: Bernd Ritsche







FUJ¦FILM GFX 505

• CONTENTS

GF63mmF2.8 R WR on FUJIFILM GFX 50S 16.8sec. F11 ISO100 Velvia Photographer: Sirou Hagihara

SPECIFICATION
• SENSOR
PROCESSOR
• MOUNT
IMAGE QUALITY • IMAGE SETTINGS / BASICS
• ADVANCED IMAGE SETTING
• ADVANCED IMAGE SETTING
• BODY
• VIEWFINDER
LCD MONITOR
SUB MONITOR
VERTICAL BATTERY GRIP
MECHANICAL
• SHUTTER
• FOCUSING
OPERABILITY
• EXPOSURE
PHOTOMETRY
• CONTINUOUS SHOOTING
• FLASH SHOOTING
• VARIOUS FUNCTIONS
LENS
• FUJINON GF LENS
SYSTEM
• FLASH
• TERMINAL
• MOUNT ADAPTER
• VIEW CAMERA ADAPTER
• TETHERED SHOOTING
RAW CONVERSION
1

SPECIFICATION

SENSOR

FUJIFILM G Format Image Sensor The GFX 50S features a 43.8x32.9mm CMOS medium format sensor: a product of Fujifilm's rich history, cutting-edge digital technology and extensive knowledge of medium format film cameras. Boasting an effective resolution of 51.4 million pixels and paired with high-performance GF lenses, the sensor delivers superior tones and sharpness that will impress professional photographers shooting in the world of commercial, fashion or landscapes.

(manager and a second s	FUJIFILI ^{43.8×32.9^{mm}}	M G FORMAT
	35mm FOF [fullframe] 36.0	×24.0mm
	APS-C FOF 23.6×15.6mm	
	Number of effective pixels	51.4 Million Pixels
	Image sensor	43.8mmx32.9mm (FUJIFILM G Format) CMOS with Primary Color Filter No Optical Low-Pass Filter
	Number of Recorded Pixels	[L] <4:3> 8256×6192

Optimized Sensor Design Both the shape of the light-gathering micro-lenses and the processing from the photodiodes have been optimized to achieve a high level of sharpness and broad dynamic range. The lowest native ISO sensitivity of 100 and the 14-stop dynamic range, achieved with 14-bit RAW data, delivers high definition images in a variety of conditions with notably rich skin tones and intricate foliage detail.

PROCESSOR

FUJIFILM X-Processor Pro The GFX 50S sports the X-Processor Pro image processing engine, capable of drawing the very best out of the 51.4 megapixel sensor. Its advanced processing accelerates and optimizes the camera's performance in a variety of areas including stunning color reproduction with Fujifilm's unique Film Simulation modes, in-camera RAW conversion to the 8-bit TIFF format, accurate contrast AF, quick startup time, and minimal shutter release time lag and shooting intervals between frames.

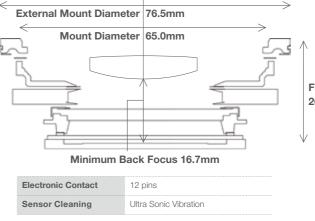


MOUNT

FUJIFILM G MOUNT The GFX 50S uses the G Mount, which has a mount diameter of 65mm, flange back distance of 26.7mm and minimum back focus distance of 16.7mm. It uses as many as 12 electronic contact points for sending and receiving data, plus it supports the use of a wide variety of lenses and accessories. The short back focus distance, made possible because of the Fujifilm mirrorless system's structure, affords greater freedom in lens design to contribute to the development of fast, compact and high-performance GF lenses while preventing vignetting to deliver edge-to-edge sharpness.







Electronic Contact	12 p
Sensor Cleaning	Ultra

SPECIFICATION

SPECIFICATION

PAGE 13



SPECIFICATION

Flange Back Distance 26.7mm

IMAGE QUALITY

IMAGE SETTINGS / BASICS

Image Formats The GFX 50S saves pictures in a variety of formats and quality, including two sizes and three compression levels of JPEGs, as well as compressed/uncompressed RAW. Even when you are shooting only in RAW, the camera records 12-megapixel thumbnails at the same time. Its in-camera RAW conversion function also enables RAW files processing with the ability to save them as 8-bit TIFFs.

Compressed	JPEG (EXIF Ver.2.3)*		
Uncompressed	RAW: 14bit RAW (RAF Original Form 8bit TIFF (In-Camera Raw Co		
Aspect Ratio			
4:3 (L) 8256×6192(51M) (S) 4000×3000(12M)		7:6 <pre></pre>	1:1 <pre></pre>
3:2 (L) 8256×5504 (45M) (S) 4000×2664 (11M)	1 / \ \ \ \ \ \ \ \ \ \ \ \ \ \ \ \ \ \	65:24 (L) 8256×3048(25M) (S) 4000×1480(6M)	

*Exif 2.3 is a digital camera file format that contains a variety of shooting information for optimal printing.

Standard

Extended

Light, Underwater

Output

Output

ISO Sensitivity The standard ISO sensitivity range is ISO100-12800, with extended sensitivities of ISO50, ISO25600, ISO51200 and ISO102400 also available. RAW format is supported at all these ISO settings. The AUTO function allows you to set the standard ISO, low shutter speed limit and upper ISO limit, and configure AUTO 1 - 3 settings according to shooting conditions.

White Balance White balance can be set as Auto, Preset, Custom or Color Temperature settings. RB color coordinates can be used to shift the white balance for fine tuning color balance. Up to three custom white balance settings can also be stored.

Other Image Quality Settings	Tones and colors
can be fine tuned in combination with	Film Simulation to
achieve your desired color reproducti	on.

Dynamic Range	AUTO-100%-200%-400%
Highlight Tone	+4~-2
Shadow Tone	+4~-2
Color	+4~-4
Sharpness	+4~-4
Noise Reduction	+4~-4

AUTO1 / AUTO2 / AUTO3

ISO100 to 12800 (1/3 step)

ISO50 / 25600 / 51200 / 102400

(up to ISO12800) /

Dynamic Range	AUTO-100%-200%-4
Highlight Tone	$+4 \sim -2$
Shadow Tone	+4~-2
Color	+4~-4
Sharpness	$+4 \sim -4$

Automatic Scene Recognition, Custom 1~3

Preset: Daylight, Shade, Fluorescent Light

(Daylight), Fluorescent Light (Warm White), Fluorescent Light (Cool White), Incandescent

Color Temperature Selection (2500K - 10000K)

ADVANCED IMAGE SETTING

FILM SIMULATION Developed with Fujifilm's color producing know-how over 80 years of photographic film manufacturing, Film Simulation allows you to reproducing a variety of colors and tones as if using different photographic films.





PROVIA Velvia Standard mode for general use that faithfully reproduces 'memory colors'; colors just as you



CLASSIC CHROME Delivering subtle colors and beautifully muted tones, this simulation is reminiscent of vintage reversal film.



ACROS

MONOCHROME

PRO Neg. Hi

GRAIN EFFECT Graininess is added to the entire frame to simulate the look of film-based images.



Grain Effect OFF / Weak / Strong

IMAGE QUALITY

PAGE 15

PAGE 16

GFX 50s

IMAGE QUALITY





Combining a soft effect with high saturation, this option delivers radiant skin tones and smooth



PRO Neg. Std

ASTIA



Produce portraits with sharp contrast even in flat light. This option delivers natural skin tones, setting it apart from those based on "memory color technology."



Premium monochrome mode delivers fine texture, deep blacks and smoother tones. General use monochrome mode that offers three Adds a warm tone across the frame for a sepia look the filter options (Ye, R and G), just like ACROS. When applied to a retro subject, it creates a nostalgic look

COLOR CHROME EFFECT Provides an extra boost to saurated colors for a more punchy result.



BODY / DEVICE



Dust-resistant, water-resistant and freezeproof to -10° C. The body is made from robust magnesium alloy, which feels both solid and durable in the hand. The body is weather-sealed in 58 points to achieve a high level of resistance to dust and moisture. The GFX 50S is compact and lightweight despite the large size of its sensor, plus its dust and weather-resistant body means it's equally effective in the studio or out in the field.

Dimensions	147.5mm (W) \times 94.2mm (H) \times 91.4mm (D) (Minimum Depth 41.6mm)
Weight	Approx. 825g (including Battery and Memory Card), Approx. 920g (including EVF)
Body	Magnesium Alloy
Operating Condition	Temperature -10°C - 40°C / Humidity 10 - 80% (No Condensation)

Drive Menu Use the Drive button to quickly switch between different modes such as Burst, Bracketing and Video.

Still Image / Continuous / AE BKT / ISO BKT / Film Simulation BKT / White Balance BKT / Dynamic Range BKT / Multiple Exposure / Movie

Command Position (C/T) Set the ISO Dial / Aperture Ring to "C" and the Shutter Speed Dial to "T" to change settings only with the front and rear Command Dials while checking settings on the Sub LCD Monitor.



Dual Card Slot Both slots support high-speed UHS-II cards. They can be assigned to store files according to their format, e.g. JPEG, RAW or Movie.

SD Card (-2GB) / SDHC Card (-32GB) / SDXC Card (-256GB) UHS-I / UHS-II*

* Please see the Fujifilm website to check memory card compatibility.

Exposure Compensation Exposure compensation of up to ±5 stops in 1/3 steps can be set with the Exposure Compensation Button and Rear Command Dial.

Still Image	-5.0EV - +5.0EV, 1/3EV Step
Movie Recording	-2.0EV - +2.0EV



BODY / DEVICE

VIEWFINDER



High Magnification and High Definition Electronic V


The GFX 50S is supplied with a detachable 3.69M-do 100% coverage and a viewfinder magnification of 0.85×. dedicated lens elements to achieve 100% coverage ar diopter adjustment range of -4m⁻¹ to+2m⁻¹.

Finder	0.5 inch Approx. 3.69 millions dots OLED Color Viewfi Coverage of Viewing Area vs. Capturing Area: Approx.
Eyepoint	Approx. 23mm (from the Rear End of the Camera's Ey
Diopter Adjustment	-4 - +2m ⁻¹
Magnification	0.85× with 50mm Lens (35mm Equivalent) at infinity and Dio
Diagonal Angle of View	Approx. 40° (Horizontal Angle of View: Approx. 33°)
EVF Brightness	AUTO / -5 - +5 EVF Color -5 - +5
Others	Built-In Eye Sensor

EVF Tilting Adapter EVF-TL1 (Optional) Attach the optional EVF Tilting Adapter EVF-TL1 between the camera body and the EVF to enable vertical tilt (0°-90° / 5 steps) and horizontal rotation (±45°). This allows you to shoot from waist level or aids shooting in portrait orientation.

Dimensions	53.7mm (W) × 36.8mm (H) × 65.3mm (D)
Weight	Approx. 160g (Aluminium)
Operating Temperature	-10°C - 40°C
Operating Humidity	10 - 80% (No Condensation)
Operation Parts	Hot Shoe / Tilting Lock / Lock Release Button / Rota

3D Electronic Level This electronic level uses a 3D system and is highly effective for architecture or landscape photography, when the accuracy of horizontal and vertical lines is crucial.



BODY / DEVICE PAGE 18

BODY / DEVICE

PAGE 17

/iewfinder					
ot EVF with					
It uses five					
nd offers a					


nder . 100%	
epiece)	
pter set to -1.0m ⁻¹	

t	1	i									L	-			/		r			





RGB Histogram The GFX 50S can display four types of histograms: RGB and brightness, each with or without highlight warnings.



BODY / DEVICE

LCD MONITOR

Large Rear Touchscreen LCD Tilts in Three Directions The rear 2.36M-dot LCD monitor measures 3.2 inches and offers 100% coverage. The smart touchscreen panel enables intuitive operation and tilts in three directions (90° up, 45° down and 60° to the right) for easy framing and shooting from high or low angles.





3.2 inch.

Monitor



Actual size

Enlarged Live View For more accurate focusing, push or rotate the Rear Command Dial to enlarge Live View images between 1× and 16.7×.



Smart Touchscreen Display The GFX 50S features a smart touchscreen display, which makes it easy to select an AF area, bring up an RGB histogram, display the 3D electronic level and enlarge the Live View.

	Flick (Up and Down) RGB Histogram, Live View Highlight Alert (Shooting Mode only)	
	Double Tap Enlarged Live View / Playback Zoom	
	Tap, Press, Drag AF Area Selection, Touch AF/View Other Area During Playback Zoom	
	Pinch-In, Pinch-Out Playback Zoom In and Out (Playback Mode only)	-
	Swipe View Next Picture (Playback Mode only)	
Other Functions	Q Menu Selection, Input Character	





ON OFF

1.28inch

Sub LCD Monitor displays main settings The 1.28-inch monochrome LCD monitor can be viewed in all conditions (including bright sunlight) and displays information including shutter speed, aperture, ISO, exposure compensation and exposure mode. You can customize up to eight items to be displayed on the monitor; it also has a backlight for viewing in low light conditions.

1.28 inch, Aspect Ratio 1:1, 128x128-dot Monochrome LCD Monitor Backlight: Yes



VERTICAL BATTERY GRIP



Vertical Battery Grip VG-GFX1 (Optional) The vertical battery grip VG-GFX1 provides a solid grip while also maintaining the camera's optical axis during vertical shooting. The grip features a Shutter Release Button, Command Dial, Focus Lever and six Fn buttons, mirroring the layout of the camera body. It holds an extra battery to enable shooting for extended periods of time and can be used to charge the battery. Using the AC adapter supplied (AC-15V), you can fully charge a battery in approx. two hours.

Dimensions	147.5mm (W) × 52.1mm (H) × 67.9mm (D)
Weight	Approx. 310g (Magnesium Alloy, Excluding battery)
Operating Temperature	-10°C - 40°C
Operating Humidity	10 - 80% (No Condensation)
Operation Parts	Shutter Button, Control Lock, Front and Rear Command Dial, Fn Buttons 1-6, Focus Lever, Q Button, MENU/OK Button, Battery Cover Lock, Tripod Socket, Lock Screw

BODY / DEVICE

PAGE 19

PAGE 20

GFX 50s

BODY / DEVICE





SUB MONITOR

BODY / DEVICE

MECHANICAL

SHUTTER

The World's First Focal-Plane Shutter*1 Specifically Designed for Medium Format Mirrorless Cameras The newly-developed focal-plane shutter is the world's first specifically designed for medium format mirrorless cameras. It is a low-noise mechanical shutter that withstands 150,000 actuations*2, offers shutter speeds up to 1/4000sec. and has an electronic first curtain. Choose from three shutter types, *1 Fujfilm research as of December 2016. Compared with other mirrorless digital cameras equipped with 43.8x32.9mm sensor or larger. *2 According to Fujfilm internal testing. including an electronic shutter.

Mechanical Shutter	Mechanical + Electronic Shutter									
4sec. to 1/4000sec. (P Mode), 60min. to 1/4000sec. (All Modes)	4sec. to 1/16000sec. (P Mode), 60min. to 1/16000sec. (All Modes)									
Bulb mode (up to 60min.), TIME: 60min. to 1/4000sec.	Bulb Mode (up to 60min.), TIME: 60min. to 1/16000sec.									
Electronic Front Curtain Shutter*	Electronic Front Curtain Shutter + Electronic Shutter									
4sec. to 1/4000sec. (P Mode), 60min. to 1/4000sec. (All Modes)	4 sec. to 1/16000sec. (P Mode), 60min. to 1/16000sec. (All Modes)									
Bulb Mode (up to 60min.), TIME: 60min. to 1/4000sec.	Bulb Mode (up to 60min.), TIME: 60min. to 1/16000sec.									
Electronic Shutter	"When using the electronic front curtain shutter, the continuous shooting speed drops to 1.8fps and using high speed shutter, the shutter switches to mechanical shutter. (1/640sec. to 1/4000)									
4sec. to 1/16000sec. (P Mode), 60min. to 1/16000sec. (All Modes)	Synchronized Shutter Speed for Flash									
Bulb Mode (up to 60min.), TIME: 60min. to 1/16000sec.	1/125 sec. or slower									

FOCUSING

9×13 (117 Points) / 17×25 (425 Points) Single Focus Points and Six Sizes of Focus Area TTL Contrast AF is available in Single Point, Zone and Wide/Tracking modes. In the Single Point mode, the camera offers 9×13 (117 points) or 17×25 (425 points) and six different Focus Area sizes. Select the minimum size for pinpoint focusing.

1	In the Contrast AF is available in Single Point, le/Tracking modes. In the Single Point mode, the camera 17 points) or 17×25 (425 points) and six different Focus lect the minimum size for pinpoint focusing.											
	Single AF / Continuous AF / MF		 									
	TTL Contrast AF		••	• •	• •	• •	••	• •		• •	• •	
	Single Point AF: EVF / LCD: 13×9 / 25×17 (Changeable Size of AF Frame Among 6 Types)		 									
	Zone AE: 3x3 / 5x5 / 7x7 from 117 Areas on 13x0 Grid											

Six AF Modes

AF Frame

AF-S + Single Point	For capturing subjects using a specific AF point	AF-0
AF-S + Zone	For capturing subjects across a large AF area (3x3, 5x5, 7x7)	AF-0
AF-S + Wide	For automatically capturing a subject across the frame	AF-0

Zone AF: 3x3 / 5x5 / 7x7 from 117 Areas on 13x9 Grid

Wide/Tracking AF: (Up to 9 Area) *AF-S: Wide *AF-C: Tracking

Focus Lever Use the Focus Lever to move the focus area in eight directions (up/down, side to side, diagonally) for easy framing and accurate focusing.

Focus Mode Single AF / Continuous AF / MF

Auto Focus Type TTL Contrast AF

Depth of Field Scale The distance indicator bar on the monitor can be used to check depth of field. Choose between the Pixel Basis and Film Format Basis options.



Focus Assist Function Use the Focus Peaking function in Manual Focus mode. The Live View on the screen can be enlarged for more accurate focusing.

Face Detection / Eye



Detection AF The camera automatically detects and focuses on a face or eyes. Priority can be given to either the right or left eye.







C + Single Point For continuous spot-focusing

C + Zone For tracking a subject within a selected area. C + Tracking For continuously tracking a subject across the frame

MECHANICAL

EXPOSURE

Exposure Mode Settings Using Dials and Rings The combination of settings on the Shutter Speed Dial, ISO Dial and Aperture Ring allow you to switch between four different exposure modes: Aperture Priority AE (A), Shutter Speed Priority AE (S), Program AE (P) and Manual. As dials are used for main exposure settings, you can adjust settings even when the camera is turned off. The Command Position (C/T) also enables Command Dial operations.

PHOTOMETRY

Four Metering Modes The GFX 50S offers four metering modes: Multi, Spot, Average and Center Weighted. When spot metering, the focusing and metering areas can be linked.

Multi	Calculates exposure based on analysis of the whole frame
Spot	Takes a meter reading from an area occupying approx. 2% of the frame

CONTINUOUS SHOOTING

Continuous Shooting at Approx. 3.0fps In continuous shooting mode, the GFX 50S can shoot at up to 3.0fps until the memory card fills up in JPEG, up to 8 frames in RAW, and up to 13 frames in compressed RAW.

Approx. 3.0 fps (JPEG: Endless, Lossless Compression RAW: 13 Frames, Uncompressed RAW: 8 Frames) Approx. 1.8 fps (JPEG: Endless, Lossless Compression RAW: Endless, Uncompressed RAW: 8 Frames) "When Using the Electronic Front Curtain Shutter

FLASH SHOOTING

Multi-Function Flash Flash sync speed is up to 1/125sec. When using the optional EF-X500, which supports FP mode, flash sync can be as fast as 1/4000sec. (the maximum shutter speed possible with the mechanical shutter). The camera also caters to a variety of flash settings including multiple flash lighting.

Compatible Flash	Fujifilm EF Series (excluding EF-X8)
Sync Terminal	Yes Synchronized Shutter Speed for Flash 1/125sec. or Slower
SYNC. MODE	1ST CURTAIN / 2ND CURTAIN / AUTO FP (HSS)
FLASH MODE	TTL (FLASH AUTO / STANDARD / SLOW SYNC.) / MANUAL / OFF
	"When EF-X500 is set.

MECHANICAL

MECHANICAL PAGE 21





Average	Sets exposure based on the average brightness of the entire frame
Center Weighted	Takes a meter reading mainly from the center of the frame

OPERABILITY

VARIOUS FUNCTIONS

Five Types of Bracketing Five types of bracketing are available to capture multiple frames at different settings with a single press of the shutter release. This function works with both JPEG and RAW formats.

AE Bracketing (2/3/5/7/9 frames)	±1/3EV - ±3EV, 1/3EV step
Film Simulation Bracketing	Any 3 Types of Film Simulation Selectable
Dynamic Range Bracketing	100% · 200% · 400%
ISO Sensitivity Bracketing	±1/3EV / ±2/3EV / ±1EV
White Balance Bracketing	±1 / ±2 / ±3

AE BKT SETTING FRAMES/STEP SETTING → 1 FRAME/CONTINOUS CONT. SEAQUENCE SETTING 0→+→-		
AE Bracketing	±0EV	+3EV
FILM SIMULATION BKT	1 de	
FILM 2 VP		
AR AND A SET	11 / A.S.	
Film Simulation Bracketing		Volvia

Film Simulation Bracketing

PROVIA

Interval Timer Shooting Sample unique shooting styles including fixed-point photography, time lapse and self-timer images with controls over shooting interval, total number of frames and shutter delay. You can set an interval between 1 sec - 24 hours for shooting 1 - infinity frames.

Shooting Interval	1sec 24 hours
Number of Frames	1 - 999 + ∞
Shutter Delay	In Omin 24 hours

Self Timer The Self Timer function can be set at 2 sec or 10 sec. It is particularly useful for situations when you want to minimize camera shake, such as long exposures.

Multiple Exposure The GFX 50S allows you to take two frames and combine them for a creative effect. The first shot is displayed on the LCD monitor, so you can easily compose and shoot the second frame.

Battery Age Check the age of the batteries in the camera and the vertical battery grip. Battery age is expressed as a number between 0 (youngest) and 4 (oldest).



Shooting Stand By Mode In standby mode, all displays except the Sub LCD Monitor turn off to save power when no operations are being performed. Choose the length of time your camera will wait before entering standby mode: 5 min, 2 min, 1 min, 30 sec, or 15 sec.

Full HD Video The GFX 50S supports Full HD video recording (1920×1080, 29.97p / 25p / 24p / 23.98p, 36Mbps) and HD video recording (1280×720, 29.97p / 25p / 24p / 23.98p, 18Mbps). Film Simulation effects, such as ACROS for ultra high-quality monochrome and Classic Chrome for a documentary-themed look, can also be applied to video.

MOV		
MPEG-4 AVC / H.264		
Linear PCM / Stereo Sound 48KHz Sampling		
Full HD 1920×1080 29.97p / 25p / 24p / 23.98p 36Mbps up to Approx. 30min.		
HD 1280×720 29.97p / 25p / 24p / 23.98p 18Mbps up to Approx. 30min.		
Full HD: Approx. 145min. *Face detection is set to OFF		
Full HD: Approx. 70min. *Face detection is set to OFF		

Voice Memo Function Record your voice for up to 30 seconds to make notes about the images you are shooting. This makes it easy to keep track of shooting data in situations where writing notes is impractical.

Audio File Format	WAVE
Audio	Linear PCM / Stereo Soun
Consecutive Audio Recording	30sec.

Copyright Data for EXIF Use the touchscreen panel to enter "Author" and "Copyright" to automatically add this information to the file's EXIF data.

Sensor Cleaning The GFX 50S uses piezoelectric elements to provide ultrasonic sensor cleaning. You can specify when to perform sensor cleaning: immediately, when the camera is turned on, or when the camera is turned off.

Wireless Connectivity Install the free FUJIFILM Camera Remote app on your smartphone or tablet to carry out a location data search, remotely control the camera and transfer or view in-camera images, all without having to enter a password. This functionality is also useful when shooting landscapes with the camera mounted on a tripod.

Custom Buttons and Menus The GFX 50S features 10 customizable Fn buttons. Different options can also be asigned to Short Cut Q (Quick) menu items. Frequently used settings can be registered in My Menu while Custom Registration allows you to save and rename Film Simulation and image quality settings.

Fn Button	Camera Body 10 Buttons / Battery Grip 6 I
Q Menu	16 Menus

OPERABILITY

OPERABILITY

PAGE 23



OPERABILITY

rding time that can be taken with a fully-charged based on CIPA

nd 48KHz Sampling













Buttons	My Menus Settings	16 Items
	Custom Setting	7 Settings

LENS

FUJINON GF LENS

High Performance FUJINON GF Lenses FUJINON lenses have long catered to the needs of professional photographers with an extensive lineup including medium format lenses, large format lenses and broadcast TV lenses. GF lenses, developed with the latest optical technologies, boast outstanding performance and image quality.

LENS

Brass Lens Mount The lens mount is made from brass for strength, durability and reliability.







50mm (35mm format equivalent)			
Lens configuration		10 elements in 8 groups (includes 1 extra-low dispersion elements)	
Focal len	gth (*)	f=63mm (50mm)	
Angle of	/iew	46.9°	
Max. aperture		F2.8	
Min. aperture		F32	
Aperture control	Number of blades	9 (rounded diaphragm opening)	
	Stop size	1/3EV (22 steps)	
Focus range		0.5m-∞	
Max. magnification		0.17×	
External dimension		¢84.0mm×71.0mm	
Weight		405g (Excluding caps and hoods)	
Filter size		φ62mm	
		*35mm format equivalent	

GF63mmF2.8 RWR

GF120mmF4 R LM OIS WR Macro

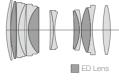
95mm (35mm format equivalent)		
Lens configuration	14 elements in 9 groups (includes 3 extra-low dispersion elements)	
Focal length (*)	f=120mm (95mm)	
Angle of view	25.7°	
Max. aperture	F4	
Min. aperture	F32	
Aperture Number of blades	9 (rounded diaphragm opening)	
control Stop size	1/3EV (19 steps)	
Focus range	45cm-∞	
Max. magnification	0.5×	
External dimension	φ89.2mm×152.5mm	
Weight	980g (Excluding caps and hoods)	
Filter size	φ72mm	
	*35mm format equivalent	

GF32-64mm F4 R LM WR

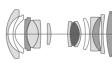
-51mm ((35mm	format	equivalent)
---------	-------	--------	-------------

Lens configuration		14 elements in 11 groups (includes 3 aspherical and 2 extra-low
		dispersion elements incl. 1 super ED lens)
Focal leng	gth (*)	f=32-64mm (25-51mm)
Angle of view		81°-46.3°
Max. ape	rture	F4
Min. aper	ture	F32
Aperture control	Number of blades	9 (rounded diaphragm opening)
	Stop size	1/3EV (19 steps)
Focus rar	ige	0.5m - ∞ (W) 0.6m - ∞ (T)
Max. mag	gnification	0.12×
External dimension		φ92.6mm×116mm(W) / 145.5mm(T)
Weight		875g (Excluding caps and hoods)
Filter size		φ77mm
		*35mm format equivalent









Super ED Lens ED Lens Aspherical Lens

TO BE RELEASED IN 2017

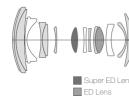


* These specifications are as of Apr. 2017. Specifications are subject to change. * This is not the image of the final product.

LENS PAGE 26







ED Lens



LENS	

PAGE 25



Dust-resistant, water-resistant and freezeproof to -10°C Like the camera body, GF lenses are resistant to dust, water and low temperatures. Create epic photography regardless of the weather or the season.



GF110mmF2 R LM WR

87mm (35mm format equivalent)		
Lens configuration	14 elements in 9 groups (includes 4 extra-low dispersion elements)	
Focal length (*)	f=110mm (87mm)	
Angle of view	27.9°	
Max. aperture	F2	
Min. aperture	F22	
Aperture Number of blades	9 (rounded diaphragm opening)	
control Stop size	1/3EV (22 steps)	
Focus range	0.9m-∞	
Max. magnification	0.16×	
External dimension	φ94.3mm×125.5mm	
Weight	1,010g (Excluding caps and hoods)	
Filter size	φ77mm	
	*35mm format equivalent	

GF23mmF4 R LM WR

Ismm (Jormal equivalent)		
Lens configuration	15 elements in 12 groups (includes 2 aspherical and 4 extra-low dispersion elements incl. 1 super ED lens)	
Focal length (*)	f=23mm (18mm)	
Angle of view	99.9°	
Max. aperture	F4	
Min. aperture	F32	
Aperture Number of blades	9 (rounded diaphragm opening)	
control Stop size	1/3EV (19 steps)	
Focus range	38cm-∞	
Max. magnification	0.09×	
External dimension	φ89.8mm×103mm	
Weight	845g (Excluding caps and hoods)	
Filter size	φ82mm	
	*35mm format equivalent	

GF45mmF2.8 R WR

commit (commit ornal oquitalonit)			
	Focal length (*)		f=45mm (36mm)
	Angle of view		62.6°
	Max. ape	rture	F2.8
	Min. aperture		F32
	Aperture control	Number of blades	9 (rounded diaphragm opening)
		Stop size	1/3EV (22 steps)
Focus range Max. magnification		ige	45cm-∞
		gnification	0.14x
			105 (i i i i i

*35mm format equivalent



SYSTEM

FLASH

EF-X500 (Optional) A high performance, multi-function flash with a guide number of approx. 50, the optional EF-X500 supports multi-flash lighting, FP mode and continuous output in Burst Mode.

> Guide Nur lash Cov

Color Ten FP (High S_l

Manual Fl Multi-Flag Charge Firing Interva Number of Flas Wireless N Operatio

Commun Slave Unit Power Sou External P Dimensio Weight



nber	Approx. 50 (ISO100·m) / 164 (ISO100·ft)	
erage	24mm-105mm (35mm format equivalent),	
	Auto Zoom Function,	
	Approx. 20mm (35mm format equivalent) when using the Wide Pane	
	90°up, 10°down, 135°left and 180°right	
perature	Approx. 5600K (at Full Output)	
beed Flash Sync) Mode	Supported	
Control System	TTL, Manual, Multi-Flash (Manual)	
	TTL Compensation -5.0EV - +5.0EV at 1/3-step increments	
	*This setting may not be reflected in some shooting conditions.	
ash Power	1/1-1/512 at 1/3-step increments	
	*Flash settings become slightly restricted in the FP mode.	
1 Power	1/4-1/512 at 1/3-step increments	
(at Full Power and Full Charge)	Approx. 2.5 seconds (Nickel-Hydrogen Battery)	
nes (at Full Power and Full Charge)	Approx. 170 times (Nickel-Hydrogen Battery)	
lulti-Flash System	Communication Method Optical Transmission	
Modes	Master (TTL / Manual / Multi-Flash / OFF)	
	Slave (TTL / Manual / Multi-Flash / OFF)	
cation Channels	Ch1 - 4	
Groups	Up to 3 Groups (A / B / C)	
lice	Four AA Batteries (LR6, or Ni-MH)	
ower Source	Battery Pack EF-BP1 (Optional)	
IS	Approx. 124.0mm (H) x 67.2mm (W) x 107.3mm (D)	
	Approx. 380g (Excluding Batteries)	

TERMINAL

External Connection Interface The GFX 50S offers various interfacing options, including USB 3.0 for computer-tethered shooting, an HDMI Micro connector to output images to an external monitor, remote shutter release terminal, microphone input, and headphone jack. Connect the optional AC power adapter AC-15V to the DC input terminal to use an external power source for camera operation and charging. The camera comes with a cable lock for attaching cables.







ø3.5mm, Stereo Mini Connector (Headphone)

SYSTEM

MOUNT ADAPTER

H MOUNT ADAPTER G (Optional) Enables compatibility with H Mount lenses, including SUPER EBC FUJINON HC lenses for GX645AF (discontinued), to be attached to the GFX 50S. It supports lens shutter operations and aperture priority AE. Focusing is manual only, but the mount features electronic contacts to generate and record lens correction data for individual lenses. And a detachable tripod base plate is included.



Compatible Lens	H Mount Lens	
Exposure Mode	Aperture Priority AE (A) and Manual	
Shutter Select	Camera Body Focal-Plane Shutter /	
	Leaf Shutter in Lens	
Focus Mode	Manual Focus Only	
Operation Parts	Fn button (Shutter Select), Mount Release Lever, Detachable Tripod base plate	

VIEW CAMERA ADAPTER G (Optional) Allows you to use a 4x5 view camera on the GFX 50S in conjunction with old large format FUJINON lenses. This allows you to take advantage of a view camera's characteristic tilt and shift functions while using the focal-plane shutter in the camera body.



Compatible Body International Standard 4×5 Camera* Operation Parts ±20mm Horizontal Shift Slider (5.0mm step) Mount Rotatable 0° / 90° / 180° / 270° *Depending on body shape, this adapter may not be attached.

> SYSTEM PAGE 28

SYSTEM PAGE 27



VIEW CAMERA ADAPTER



SYSTEM

TETHERED SHOOTING

HS-V5 (Optional) Use HS-V5 for Windows® software to tether the GFX 50S using a USB cable. This enables you to directly save pictures on to a computer or control the camera from the computer. The Hyper-Utility3 software, which comes with the camera, allows you to view the photographs you have taken on your computer. With the software, you can analyze images based on information it displays such as histogram, highlight warnings and tags, evaluate images by displaying two images side by side for comparison and sort/organize images with the Marker function.



Tether Shooting Plug-in PRO for Adobe® Photoshop® Lightroom® (optional)* A plug-in to allow Adobe® Photoshop® Lightroom® users to tether the GFX 50S to a computer, using a USB cable or via Wi-Fi®** (Firmware Ver.1.10 or later) and directly save pictures on the computer or control the camera from it. In addition to the functions available in the standard version of the Tether Shooting Plug-in for Adobe® Photoshop® Lightroom®, this PRO version allows you to view

the photographs you have taken on your computer, and displays the Control Panel window on the computer to enable a variety of camera controls. The conventional Lightroom tethering plug-in forces you to wait until your picture is transferred, saved and registered with Lightroom before it is displayed on the screen for checking. The Control Panel window in the PRO version displays pictures faster for quick viewing. The Control Panel window also supports Live View as well as offers a multitude of camera controls such as exposure settings, bracketing, interval photography, overlay check and backup / restoration of camera settings.

*Adobe® Photoshop® Lightroom® 6 or CC is required. The compatible OS is same as that of Lightroom. To use on macOS Sierra, Lightroom should be upgraded to 6.7 or later / CC 2015.7 or later.

 $^{\star\star}\mbox{Wi-Fi}^{\otimes}$ is a registered trademark of the Wi-Fi Alliance.





In-Camera RAW Conversion Function The GFX 50S features in-camera RAW conversion capability. RAW conversion can be performed in the field without a computer. Exposure compensation, white balance, image quality and other in-camera settings can all be easily changed. You can even apply a Film Simulation mode of your choice to RAW images. Processed RAW files are saved as a JPEG or 8-bit TIFF.

Adobe[®] Photoshop[®] Lightroom[®] / Adobe[®] Photoshop[®] CC (Optional) Use Adobe[®] Photoshop[®] Lightroom[®] or Adobe[®] Photoshop[®] CC to process your RAW files and save them as JPEG, TIFF, etc. on your computer. It allows more refined or bolder adjustments than the in-camera RAW Converter and maintains the use of Film Simulation modes.




RAW FILE CONVERTER EX 2.0 powered by SILKYPIX (Free Download) Use the RAW FILE CONVERTER EX 2.0 powered by SILKYPIX to convert RAW files taken with the GFX 50S. Various image settings and Film Simulation modes can be altered.



SYSTEM

PAGE 29



GF63mmF2.8 R WR on FUJIFILM GFX 50S 1/800sec. F2.8 ISO400 ASTIA Photographer: Natan Sans

SYSTEM CHART





GF120mmF4 R LM OIS WR Macro



GF32-64mmF4 R LM WR



GF45mmF2.8 R WR



GF63mmF2.8 R WR



VIEW CAMERA ADAPTER VIEW CAMERA ADAPTER G

